

A Deeper Level of Analytics for Today's Energy Management Requirements

OVERVIEW

The Issue: Buildings in the United State spend >\$450 billion annually on energy and represent 40% of national energy consumption and emissions

The Solution: Utility Data BOX makes energy data management and monitoring easier by offering your team a deeper level of energy analytics for today's requirements.

The Benefit: Utility Data BOXsolves issues such as high administrative costs that come with manual reporting, siloed data between numerous service providers, difficulty identifying ROI of efficiency projects, sustainability reporting requirements, and more...

- Energy management software users have reported median energy savings of 17% annually
- 91% of the same users stated they couldn't have achieved this performance without the use of their energy management software

HIGHLIGHTS

- Full suite of easy-to-read analytics to optimize usage efficiency
- Forecasted Energy Budgets
- Create customizable reports and download data to excel
- Peak load notification to reduce energy spend
- Automated Bill Auditing
- Sustainability reporting features



CUSTOMIZABLE DASHBOARD

High level view of your most important KPIs

20+ different widget options for your dashboard

Create, maintain, & share customized dashboard views (i.e. for specific users, sustainability, accounting, engineering, etc.)

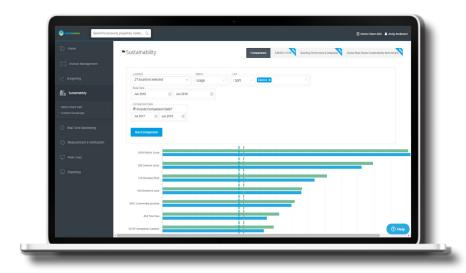


SUSTAINABILITY

Custom benchmarking comparison of buildings and regions (consumption/ demand/cost totals and KPIs)

Integration with ENERGY STAR, GRESB, Department of Energy BPD, LEED Arc Skoru, CDP, GRI, and more

Sustainability (GHG, water, waste) reporting automation



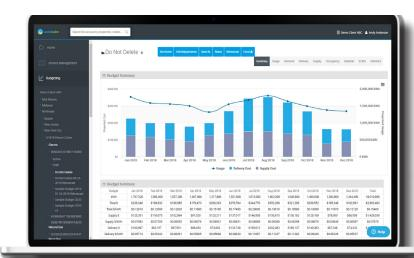


UTILITY BUDGETING

Budget accurately based on proprietary consumption, forecasting algorithm, supply market predictions, delivery tariff rates, and Public Service Commission rate cases

Understand the impact of lease activity, occupancy, weather, and efficiency projects

Allocate capital efficiently with comprehensive budget variance reporting

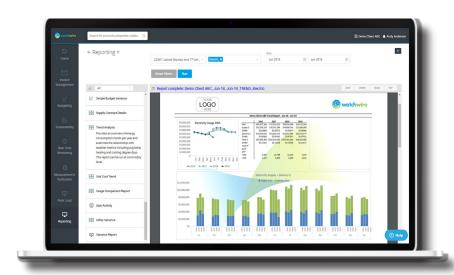


REPORTING

Automated monthly reporting distribution

Reports native to Excel — formatting never altered upon export

Library of out-of-the-box reports with customized report development available





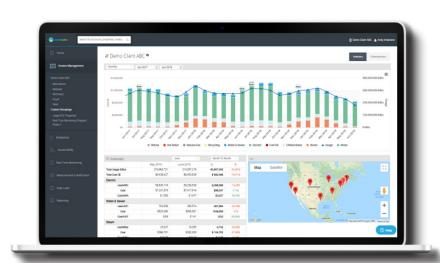
AUTOMATED UTILITY BILL MANAGEMENT

Utility bill management with building/facility region or portfolio consolidation

Store utility bill images, all line item data, and facility data and documents

Auditing capabilities

Multiple currency tracking and unit conversions



REAL-TIME MONITORING

Fully leverage real-time data by analyzing it alongside actual utility bill data

Multiple visualizations giving the ability to identify energy efficiency and savings opportunities





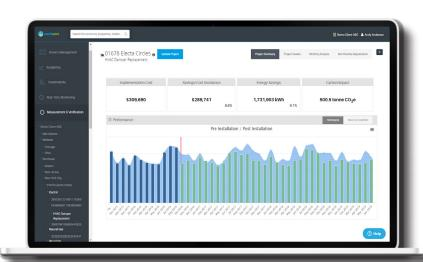
MEASUREMENT & VERIFICATION

ASHRAE Guideline 14-2014 & IPMVP Compliant Option B & C

Track multiple ECMs at once

Normalize project analyses for weather, billing period length, occupancy, & more

Verify performance and track ROI



PEAK LOAD NOTIFICATION

Predictive analytics alert you when peak load hours are likely to occur

Track, measure, and verify the performance of your peak load management efforts

